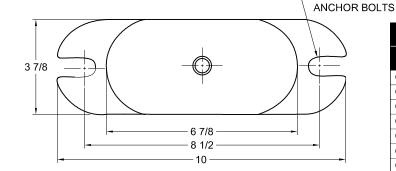
| 120R-101693 | REV.: 6 | REV. | DESCRIPTION | DATE | BY

1/2 MAX DIA

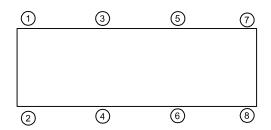


<u>↓</u> 1 1/2	5/8-11 UNC POSITIONING PIN ADJUSTING NUT
ELASTOMERIC SNUBBER (TYP)  6 7/8 FREE HEIGHT 5 3/4 OPERATING HEIGHT	1/4 GA
	RIBBED ELASTOMERIC PAD

TYPE CALP-2D SPRING ISOLATORS WITH INTERNAL ADJUSTMENT					
AND POSITIONING PIN					
MODEL	MAX LOAD	DEFLECTION	SPRING RATE	SPRING	
MODEL	(LBS)	(IN)	(LB/IN)	COLOR CODE	
CALP-2D-75	75	2.42	31	WHITE	
CALP-2D-160	160	2.29	70	YELLOW	
CALP-2D-230	230	2.30	100	GREEN	
CALP-2D-355	355	2.15	165	DK BROWN	
CALP-2D-435	435	1.89	230	RED	
CALP-2D-600N <sup>1</sup>	600	1.88	319	RED/ BLACK	
CALP-2D-725	725	1.63	445	TAN	
CALP-2D-845	845	1.58	535	PINK	
CALP-2D-1000N <sup>1</sup>	1000	1.60	625	PINK/BLACK	
CALP-2D-1320N <sup>1</sup>	1320	1.51	874	PINK/GRAY	
CALP-2D-1435N <sup>1</sup>	1435	1.51	950	PINK/GRAY/ORANGE	
CALP-2D-1640N <sup>1</sup>	1640	1.62	1012	PINK/GRAY/DK BROWN	

## NOTES:

1. TWO NESTED SPRINGS YIELD THIS LOAD. THE COLOR CODE IS FOR OUTER SPRING/ INNER SPRING.



ISOLATOR SELECTIONS			
LOC 1:	LOC 2:		
LOC 3:	LOC 4:		
LOC 5:	LOC 6:		
LOC 7:	LOC 8:		
CUSTOMER EQP'T. TAG:	•		

NOTE: MATERIAL SHOWN IS FOR (1) SET.

## NOTES:

- 1. ALL DIMENSIONS ARE IN INCHES, INTERPRET PER ANSI Y14.
- 2. UNLESS OTHERWISE NOTED, DIMENSIONS FOR STYLE APPLY TO ALL OTHER STYLES.
- 3. FINISH: HOUSINGS-CAST ALUMINUM, SPRINGS-POWER COAT, HARDWARE-ZINC ELECTROPLATE.
- 4. REFER TO SHEET 2 OF 2 FOR INSTALLATION INSTRUCTIONS.
- 5. INNER SPRING (WHEN USED) NOT SHOWN.
- 6. ALL SPRINGS ARE DESIGNED WITH 50% OVER TRAVEL.
- 7. DETAILS NOT SHOWN ON OTHER VIEW FOR CLARITY.
- 8. RATED DEFLECTIONS ARE WITHIN 25% OF NOMINAL. HIGHER DEFLECTIONS ARE ALLOWED IF THEY MEET SPECIFICATIONS.

OTHER MATERIALS, COMPOUNDS, OR FINISHES WITH EQUAL OR SUPERIOR PROPERTIES MAY BE SUBSTITUTED AS THEY BECOME AVAILABLE.

CERTIFIED FOR:	MODEL CALP-2D 75-1640 LBS.		SCALE : NONE	
JOB NAME:	ALUM. SPRING ISOLATORS SNUBBED		SHEET:	Wempo.
CUSTOMER:	WITH INTERNAL ADJUSTMENTS		1 OF 2	
CUSTOMER P.O.:	AND POSITIONING	THE VMC GROUP The Power of Together	DRAWING NO.:	REVISION
SALES ORDER:	2 INCH DEFLECTION	Bloomingdale, NJ 07403 Houston, TX 77041		

120R-101693 REV.: 6 REV. DESCRIPTION DATE BY

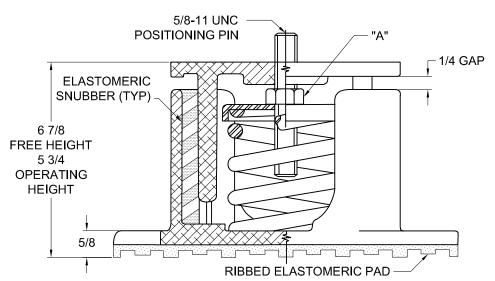
## READ INSTRUCTIONS IN THEIR ENTIRETY BEFORE BEGINNING.

ALL VMC GROUP HOUSED ISOLATORS ARE SHIPPED ASSEMBLED AND IDENTIFIED BY SIZE (LOAD CARRYING CAPACITY) AND BY THE COLOR CODE ON THE SPRINGS. THE NORMAL INSTALLATION AND ADJUSTMENT OF THIS TYPE ISOLATOR IS AS FOLLOWS:

- 1. LOCATE THE ISOLATORS IN THEIR PROPER POSITION UNDER THE EQUIPMENT. SEE SUBMITTAL DATA, INSTALLATION DRAWINGS, OR OTHER CORRESPONDENCE FOR CORRECT LOCATION OF ISOLATORS WHEN DIFFERENT CAPACITY ISOLATORS ARE USED FOR UNEQUAL LOAD DISTRIBUTION. ISOLATORS SHOULD BE SET ON A FLAT, LEVEL SURFACE AT THE SAME ELEVATION. SHIMS, IF REQUIRED, SHOULD BE FULL SIZE.
- BEFORE THE ISOLATORS ARE ADJUSTED, THE WEIGHT OF THE EQUIPMENT MAY CAUSE THE TOP PLATE TO COME TO REST ON THE HOUSING. THE ISOLATORS SHOULD BE ADJUSTED TO PROVIDE A MINIMUM CLEARANCE OF 1/4" BETWEEN THE TOP PLATE AND THE HOUSING.
- COMPRESS THE SPRINGS BY TURNING THE ADJUSTING "A" NUT CLOCKWISE. START AT ONE ISOLATOR AND MAKE FOUR TURNS ON THE ADJUSTING NUT "A", MOVE TO THE NEXT ISOLATOR AND MAKE FOUR TURNS, ETC., UNTIL ALL ISOLATORS HAVE BEEN ADJUSTED FOUR TURNS. REPEAT THIS PROCEDURE UNTIL A 1/4" GAP IS OBTAINED BETWEEN TOP PLATE AND HOUSING.
- CHECK THE LEVEL OF THE EQUIPMENT. THE EQUIPMENT MAY NOW BE LEVELED BY MAKING SMALL ADJUSTMENTS OF INDIVIDUAL ISOLATORS AT THE HIGH AND LOW POINTS.
- AFTER THE EQUIPMENT IS LEVEL, VISUALLY CHECK EACH ISOLATOR TO MAKE SURE SPRING COILS ARE NOT CLOSED SOLID AND THERE IS SUFFICIENT CLEARANCE BETWEEN TOP PLATE AND HOUSING.

## NOTES:

- 1. ALTHOUGH PROVISIONS HAVE BEEN MADE FOR ANCHOR BOLTS. THE NON-SKID ELASTOMERIC PAD ON THE BOTTOM OF THE ISOLATOR IS USUALLY SUFFICIENT TO PREVENT "WALKING" OF EQUIPMENT, AND NO BOLTING IS REQUIRED.
- IF ISOLATOR MUST BE BOLTED TO SUPPORTING STRUCTURE. BOLTS SHOULD BE HAND-TIGHT. DO NOT OVER-TIGHTEN.



OTHER MATERIALS, COMPOUNDS, OR FINISHES WITH EQUAL OR SUPERIOR PROPERTIES MAY BE SUBSTITUTED AS THEY BECOME AVAILABLE.

CERTIFIED FOR:			
JOB NAME:			
CUSTOMER:			
CUSTOMER P.O.:			
SALES ORDER:			

MODEL CALP-2D 75-1640 LBS. ALUM. SPRING ISOLATORS SNUBBED WITH INTERNAL ADJUSTMENTS AND POSITIONING 2 INCH DEFLECTION

		=	=	Ę	_ 1	•
					1	
		<u> </u>				
	7				•	
гн	Ε	VM	C	GI	₹ 🗆	

The Power of Together Bloomingdale, NJ 07403 Houston, TX 77041

NONE SHEET

2 OF 2

□ DRAWING NO.:

REVISION

PROPRIETARY: EXCEPT AS OTHERWISE AGREED IN WRITING, THE INFORMATION AND DESIGN DISCLOSED HEREIN ARE THE PROPERTY OF THE VMC GROUP AND MUST NOT BE COPIED OR DISTRIBUTED OUTSIDE THE VMC GROUP EXCEPT TO AUTHORIZED PERSONS WITH A GENUINE NEED TO KNOW WHO BY THE USE HEREOF ACKNOWLEDGE THE VMC GROUP'S OWNERSHIP AND AGREE TO MAINTAIN THIS INFORMATION AND DESIGN IN STRICT CONFIDENCE.